

DN / 120-Monofacial

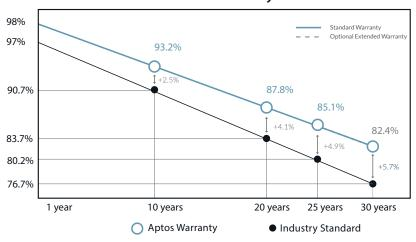
Solar for Innovators

DNA-120-MF10-440W

Residential | Commercial

Our DNA Split Cell Series uses advanced selective emitter PERC technology with thin film layers to improve heat tolerance, maximize energy harvest, minimize resistive loss, and use 5% more of the available active area for optimal power performance.

Linear Performance Warranty



440W | 435W | 430W





Key Features



Advanced Technology

Patented DNA $^{\text{TM}}$ technology boosts power performance & module efficiency.



Aesthetics

All black design with advanced split cell technology features 10 ultra-thin busbars that allow for less resistance and greater energy harvest.



Miami-Dade Approved

Miami-Dade County wind load certified to withstand up to 5400 Pa.



Awards

Winners of the Leadership in Solar Energy award for three consecutive years and listed as one of the Top Solar Products from 2021-2022.

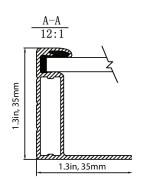


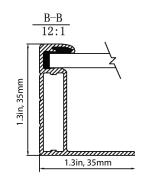
Bankable Investment

Comprehensive warranty that covers both **30-year product** and **30-year power** performance.









Electrical Specifications	DNA-120-MF10-430W	DNA-120-MF10-435W	DNA-120-MF10-440W
STCrated Output P _{mpp} (W)	430W	435W	440W
Module Efficiency	19.87%	20.10%	20.33%
Open Circuit Voltage V _{voc} (V)	40.87	40.95	41.02
Short Circuit Current I _{sc} (A)	13.54	13.67	13.73
Rated Voltage V _{mmp} (V)	33.52	33.62	33.72
Rated Current I _{max} (A)	12.83	12.96	13.05
Standard Test Conditions for front-face of panel: 1000 W/m², 25°C, measurement uncertainty <3%			

1.3in, 35mm

Temperature	
Temperature Coefficients P _{mmp}	-0.35%/°C
Temperature Coefficients I _{sc}	+0.054%/°C
Temperature Coefficients V _{oc}	-0.27%/°C
Nominal Operating Cell Temperature (NOCT)	45°C

Test Operating Conditions	
Maximum Series Fuse	25A
Maximum System Voltage	1,500 VDC (UL&IEC)
Maximum Load Capacity (Per UL 1703)	5400 PA Snow Load / 5400 Pa Wind Load
Fire Performance Class	Class C/Type 1

Packaging Configuration		
Number of Modules per Pallet	31	
Number of Pallets per 40ft. Container	24	
Pallet Dimensions	76.29 X 44.48 X 49.76 in, 1938 X 1130 X 1264 mm	
Pallet Weight (lbs)	1640	
Module per 40ft Container	744	

Mechani	cal Properties	
Cell Type	Monocrystalline	
Glass	3.2mm, anti-reflection coating, high transmission, low iron, tempered glass	
Frame	Anodized Aluminum Alloy	
Junction Box	IP68	
Dimensions	75.1 X 44.6 X 1.3 in, 1908 X 1134 X 35 mm	
Weight	52.9lbs.(24.2kg)	
Output Cable	4mm2 (EU)12AWG,39.37in.(1200mm)	
Cable Length	47.2 in	
Encapsulant	POE	
Connector Typ	oe Staubli FVO2	

