

SOLAR SSIG 06 405

MODEL	SSIG 06 405
VOLTAGE	6
CAPACITY	405Ah @ 100Hr
MATERIAL	Polypropylene
BATTERY	Deep-Cycle Flooded/Advanced Lead Acid Battery
COLOR	Maroon
WATERING	Single-Point Watering Kit (Optional)





6 VOLT

PHYSICAL SPECIFICATIONS

MODEL NAME	TERMINAL TYPE D	DIMENSIONS [®] INCHES (mm)		WEIGHT ^E LBS. (kg)	HYDROLINK OR SPWK	HANDLES	
	_	LENGTH	WIDTH	HEIGHT ^c		SPWK	Braided Rope
SSIG 06 405*	6	6 11.66 (296)	6.94 (176)	14.37 (365)	98 (44)		

ELECTRICAL SPECIFICATIONS

VOLTAGE	CAPACITY ^ AMP-HOURS (Ah)					ENERGY (kWh)
C C	10-Hr	20-Hr	48-Hr	72-Hr	100-Hr	100-Hr
0	337	366	376	392	405	2.43

CHARGING INSTRUCTIONS

CHARGER VOLTAGE SETTINGS (AT 77°F/25°C)					
SYSTEM VOLTAGE	6V	12V	24V	48V	
Maximum Charge Current (% of $\rm C_{\rm 20}$ Rate)*	13%				
Maximum Absorption Phase Time (hours)) 4				
Absorption Voltage **	7.35	14.70	29.40	58.80	
Float Voltage	6.75	13.50	27.00	54.00	
Equalization Voltage	8.10	16.20	32.40	64.80	

Do not install or charge batteries in a sealed or non-ventilated compartment. Constant under or overcharging will damage the battery and shorten its life as with any battery.

*If charging time is limited contact Trojan Technical Support for assistance. **In cases where controller has a bulk voltage setting, use absorption voltage setting above.

RECYCLE RESPONSIBLY



CHARGING TEMPERATURE COMPENSATION

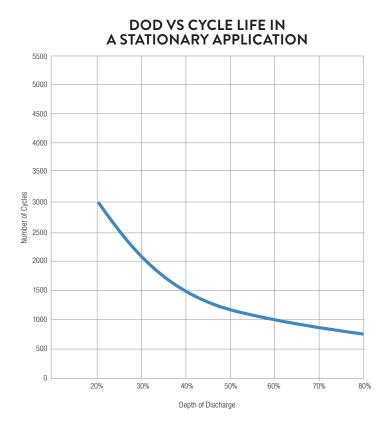
ADD	SUBTRACT
0.005 volt per cell for every 1°C below 25°C	0.005 volt per cell for every 1°C above 25°C
0.0028 volt per cell for every 1°F below 77°F	0.0028 volt per cell for every 1°F above 77°F

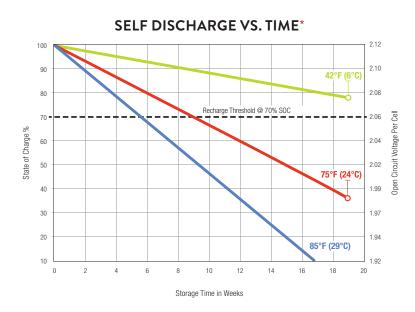
OPERATIONAL DATA

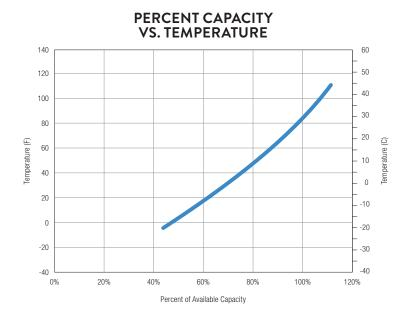
OPERATING TEMPERATURE	SELF DISCHARGE		
-4°F to 113°F (-20°C to +45°C). At temperatures below 32°F (0°C) maintain a state of charge greater than 60%.	5 – 15% per month depending on storage temperature conditions.		

STATE OF CHARGE MEASURE OF OPEN-CIRCUIT VOLTAGE

PERCENTAGE CHARGE	SPECIFIC GRAVITY	CELL	6 VOLT
100	1.277	2.122	6.37
90	1.258	2.103	6.31
80	1.238	2.083	6.25
70	1.217	2.062	6.19
60	1.195	2.040	6.12
50	1.172	2.017	6.05
40	1.148	1.993	5.98
30	1.124	1.969	5.91
20	1.098	1.943	5.83
10	1.073	1.918	5.75







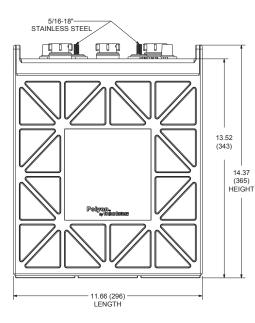
EXPECTED LIFE VS. TEMPERATURE

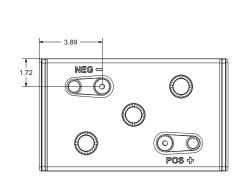
Chemical reactions internal to the battery are driven by voltage and temperature. The higher the battery temperature, the faster chemical reactions will occur. While higher temperatures can provide improved discharge performance the increased rate of chemical reactions will result in a corresponding loss of battery life. As a rule of thumb, for every 10°C increase in temperature the reaction rate doubles. Thus, a month of operation at 35°C is equivalent in battery life to two months at 25°C. Heat is an enemy of all lead acid batteries, FLA, AGM and gel alike and even small increases in temperature will have a major influence on battery life.


*PERIODIC CHARGE

FREQUENCY

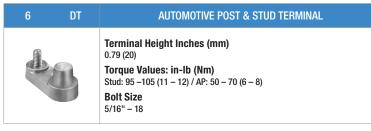
Provide a periodic freshening charge to maintain a SOC greater than the threshold of 70%.





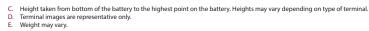


TERMINAL CONFIGURATIONS^D



Α.

The amount of amp-hours (Ah) a battery can deliver when discharged at a constant rate at 86°F (30°C) for all rates and maintain a voltage above 1.75 V/cell. Capacities are based on peak performance. Dimensions may vary depending on type of handle or terminal. Batteries should be mounted with 0.5 inches (12.7 mm) spacing minimum. R





Designed in compliance with applicable BCI, DIN, BS and IEC standards. Tested in compliance to BCI and IEC standards.



800.423.6569 / +1.562.236.3000 / trojanbattery.com